

Andrea Janzen • Anne Taylor




# Contents



Where is it?	32
Listening 1All cats like to hide.Listening 2We're having a party at our house.	
Which animal is cuter?	38
Listening 1The monkeys are more talented.Listening 2Penguins are funnier than parrots.	
How do I get to Central Park?	44
Listening 1Go straight for three blocks.Listening 2We asked for directions.	
l like to play sports.	50
Listening 1I like to watch tennis live.Listening 2I like to be in the mountains.	
	Listening 1 All cats like to hide. Listening 2 We're having a party at our house. Which animal is cuter? Listening 1 The monkeys are more talented. Listening 2 Penguins are funnier than parrots. How do I get to Central Park? Listening 1 Go straight for three blocks. Listening 2 We asked for directions. Listening 2 We asked for directions. Listening 1 Like to watch tennis live.

	What does that gesture mean?	56
	Listening 1He kissed me. Twice!Listening 2That gesture means "no money."	
Units 10	Are you free on Friday?	62
	Listening 1Are you available next week?Listening 2Why did she call me so late?	
11	How do you start your day?	68
	Listening 1What's your daily routine?Listening 2I always get up at 5:00.	
12	How long have you known him?	74
	Listening 1Who's that a picture of?Listening 2She is one of the nicest people I know.	

Appendix: Vocabulary List	
---------------------------	--



# How to Use This Book

Good Listeners is a three-book series designed to develop the listening skills of English language learners at the high beginning level (CEFR A1-High). Each unit within the series focuses on thematically categorized dialogs and short talks that are based on topics of conversation that are relevant to the typical learner's life. The listening tasks in each unit range from testing discrete listening items to checking general comprehension. An accompanying workbook provides additional listening comprehension practice together with dictations.

#### Tople Talk & Word Focus

The first page of each unit starts with a warm-up activity to get students thinking about the topic of the unit. This page also introduces useful vocabulary which the students will hear in the various activities throughout the unit.

#### Short Listening

Students listen for target words from the unit in a new context. Students match dialogs to the correct image, then check the target words that they hear in the dialog.

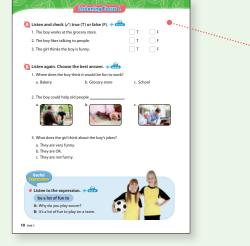
For additional practice, have the students role-play the dialogs after checking their answers.



#### Listening Focus 1

Students listen to a dialog between two speakers. First, they check for main ideas in a True/False activity. Then they listen for details. Each dialog in **Listening Focus 1** contains a **Useful Expression** to enhance students' knowledge of idiomatic English.


For additional practice, have the students role-play the dialogs after checking their answers. Have students practice making their own sentences with the **Useful Expression**.



#### Listening Focus 2

Students listen to a short talk focused on the theme of the unit. Students practice their listening comprehension skills as they answer multiple choice questions, then complete an organizer related to the content of the talk.

For additional practice, students can work in pairs and read the transcript to each other. For a greater challenge, have students rewrite the talk, changing details to match their own situation, or using their imagination.



# <section-header><section-header><section-header><section-header><section-header><section-header><section-header><section-header><section-header><section-header><section-header><section-header><section-header><section-header><image><image><image><image><image><image><image>

#### Wrop-up Test

Each unit ends with a two-page test to consolidate what the students have learned in each unit.

#### **Appendix: Vocabulary List**

An appendix presents the target words from the unit and additional useful words for further vocabulary practice and development. For each word, students see an interesting photo, a definition and a sample sentence related to the photograph. These pages also provide parts of speech and pronunciation guides. This additional lexical information is useful for memory retention and fluency.

#### Workbook

A workbook with four pages per unit accompanies each level of the series. **Word Review** and **Dictation** activities provide the opportunity to review the material from each unit. Each activity can be completed in class or as homework.

#### **Transcripts & Answer Key**

Full transcripts and answer keys are provided for all the listening passages and practice activities in the series.



• What do you like to buy?

## Word Focus







customer



price





coin

cash



cash register



cheap



borrow



рау

B Listen and write the correct number by each picture. 🕪 🚾


## Short Listening

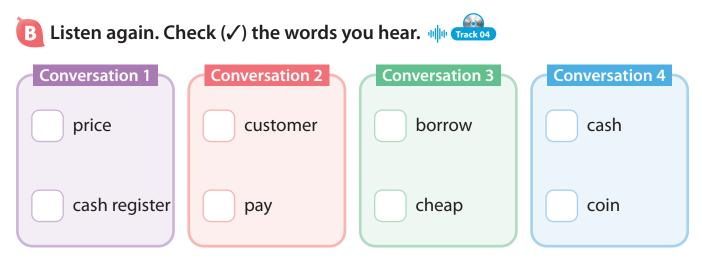
🛕 Listen and circle the number under the correct picture. 🍿 🚾



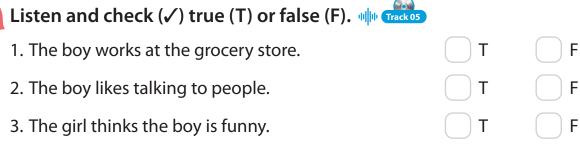








## Listening Focus 1



### 🖪 Listen again. Choose the best answer. 🍿 🗫

- 1. Where does the boy think it would be fun to work?
- a. Bakery b. Grocery store
- c. School

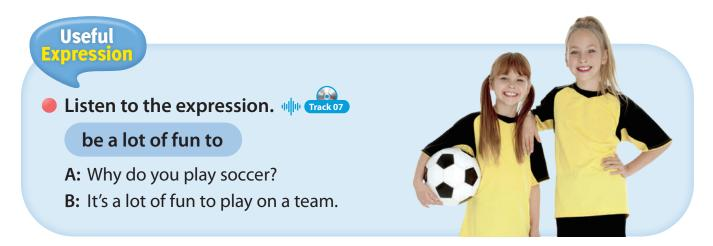
2. The boy could help old people



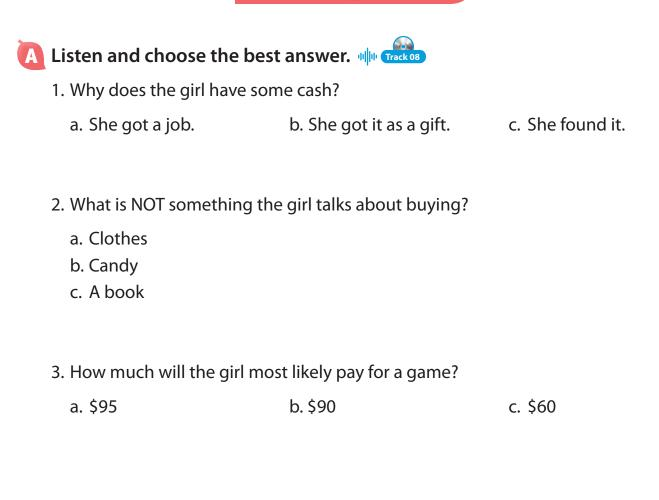




- 3. What does the girl think about the boy's jokes?
  - a. They are very funny.
  - b. They are OK.
  - c. They are not funny.



## Listening Focus 2



B Listen again. Fill the blanks with the correct information. 🍿 🚠

(560)	<ul> <li>cheap</li> <li>can buy a <sup>1</sup>,</li> <li><sup>2</sup>&amp; hair accessories as well</li> </ul>	• not as <sup>3</sup>
	• exciting	• can't <sup>4</sup> as much other stuff

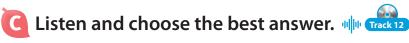
# Wrap-up Test

Listen and write the letter that matches the picture. 🍿 🚾



## B Listen and choose the best answer. 🕪 🚾

- 4. Where is this conversation likely to be taking place?
  - a. At a mall
  - b. At school
  - c. At home
- 5. What does the boy think about the girl?
  - a. She doesn't talk much.
  - b. She studies too hard.
  - c. She is buying too much.
- 6. What is true about the girl?
  - a. She doesn't like music.
  - b. She never borrows money.
  - c. She often visits the same store.





- 7. Where is this conversation taking place?
  - b. In a car a. In a store

c. In a house

8. What is the man looking for?







9. Where is the last place the man saw his lost object?







- 10. What does the boy suggest doing?
  - a. Make a phone call
  - b. Stay at home
  - c. Drive somewhere
- 11. What does the boy want to have?
  - a. A meal at a restaurant
  - b. A cold dessert
  - c. A gift of cash
- 12. What will the speakers most likely do after this conversation?
  - a. Watch a movie b. Call someone

c. Get in their car





# Vocabulary List 11 Track 145



	<b>borrow</b> ['baroʊ]	<ul> <li>v. to take something with permission to use it for a short time and then give it back</li> <li>→ You can borrow books from a library.</li> </ul>
	□ cash [kæʃ]	n. bills and coins → I don't have much <b>cash</b> with me.
	□ <b>cash register</b> [ˈkæʃ ˈrɛdʒɪstər]	<ul> <li><i>n</i>. a machine in a store that adds up how much to pay and gives change</li> <li>→ A supermarket has many cash registers.</li> </ul>
<b>*</b> 1,50	Cheap	<i>adj.</i> costing only a small amount of money → I think \$1.50 is <b>cheap</b> !
	□ coin [kɔɪn]	n. a small piece of money made of metal → Use a <b>coin</b> to buy things from this machine.
	□ count [kaʊnt]	<ul> <li>v. to add things, one by one, by units or groups, to get a total</li> <li>→ The boy is counting coins.</li> </ul>
	Customer [ˈkʌstəmər]	<i>n</i> . someone who buys goods or services $\rightarrow$ It is important to be nice to <b>customers</b> .
	□ <b>pay</b> [peɪ]	<ul> <li>v. to give money to receive goods or services</li> <li>→ You can pay at the cash register.</li> </ul>
4 <sup>10</sup> 5450	□ <b>price</b> [praɪs]	<i>n</i> . the amount of money you have to pay for something $\rightarrow$ <i>Is this a good price</i> ?
	□ <b>tell jokes</b> [tɛl dʒoʊks]	<i>v.phr.</i> to say funny stories to make others laugh → Her grandma loves to <b>tell jokes</b> .